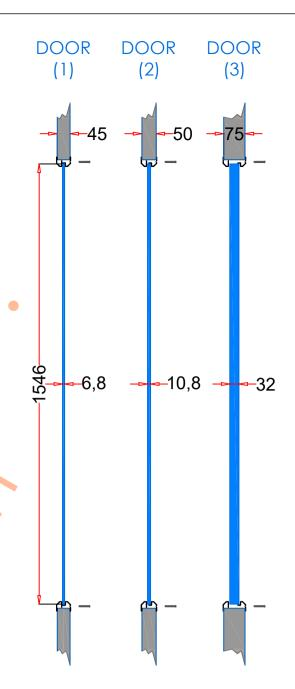
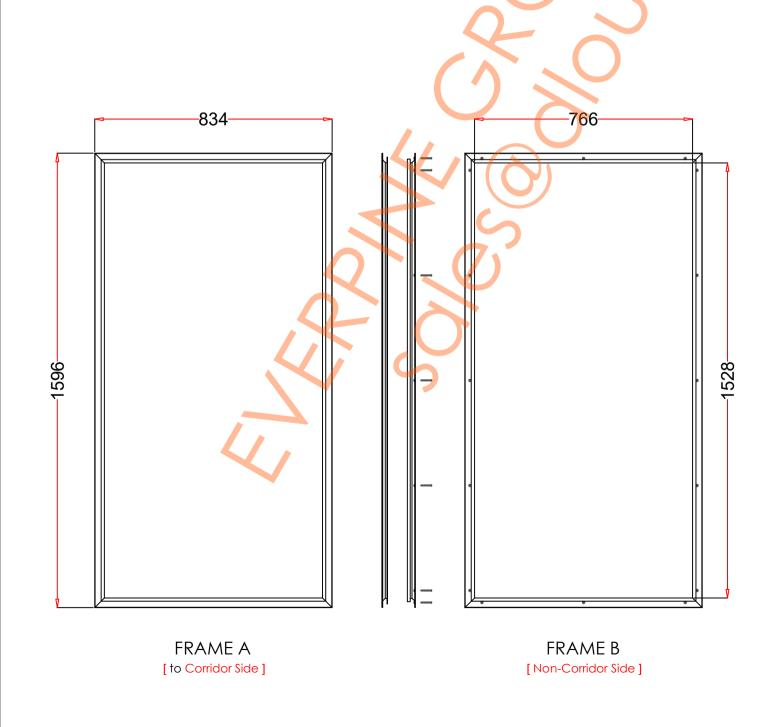

## VP813×1575

	1. STEEL LITE FRAN	MES	
	Туре	SELF-ATTACHING & VANDAL-PROOF Design	
	Component	Frame A & B Tight mitered corners, no visible welds, countersunk mounting holes	
	Material	Steel Cold Formed Profiles, T= 1.2mm	
	Door Cutout	813 * 1575mm (ORDER SIZE)	
	Frame O.D.	834 * 1596mm	
	Screws	Sheet Metal Screws; Stainless Steel; M4*50mm (Std.) 16 pcs	
	2. GLASS		
	Glass Size	784 * 1546mm [Recommended]	
	Exposed Size	766 * 1528mm	
	Glass Thk.	6.8mm, 10.8mm, 32mm (As Recommended)	
	3. INSTALLATION	Screws fasten the back frame to the front frame thru the door cutout;	
	Condor Side	Poor Cutout  Behind frome A  Behind frome B  Screw Strip L Tape  Sealing Strip L Tape  Single side mounting for non-corridor exposure w/ fastening screws included;	
	4. FIRE RATING		
	5. APPLICATION	Doors with Frames and Glass not only provide light to a room, they ensure safety;	



Door & Glass [Recommend]





Frame Drawing